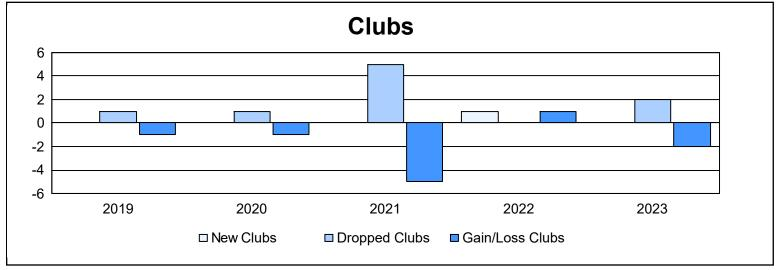
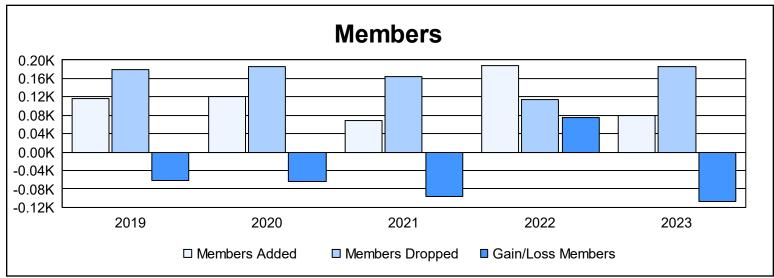
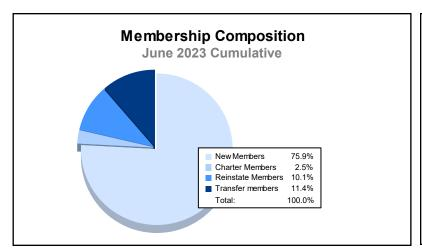
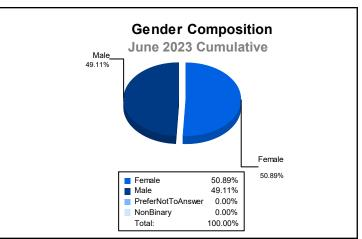
District LC 4 As of June 2023 Cumulative

Year	New Clubs	Dropped Clubs	Gain/ Loss Clubs	New Members	Charter Members	Reinstate Members	Transfer Members	Total Member Added	Total Members Dropped	Gain/ Loss Members
2018-2019	0	1	-1	111	0	3	3	117	179	-62
2019-2020	0	1	-1	97	7	1	15	120	185	-65
2020-2021	0	5	-5	61	4	3	0	68	164	-96
2021-2022	1	0	1	151	22	13	3	189	115	74
2022-2023	0	2	-2	60	2	8	9	79	186	-107
Average	0	2	-2	96	7	6	6	115	166	-51









MBR0065 Page 2 of 2 5/10/2024 0:27:06PM